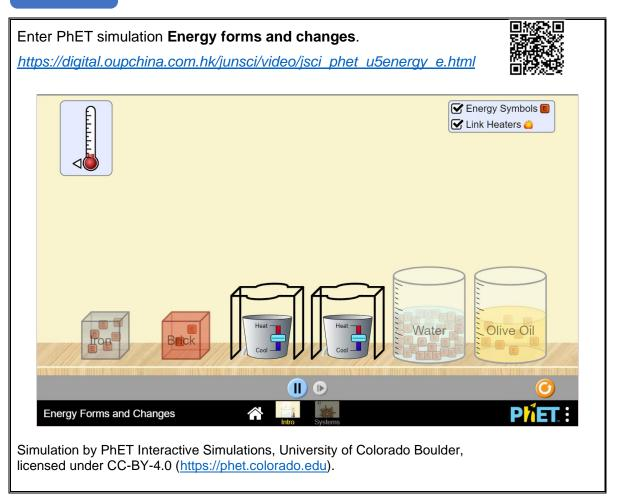
# **PhET simulation worksheet**

Name: \_\_\_\_\_ ( ) Class: \_\_\_\_\_ ( ) Date: \_\_\_\_\_

# Unit 5

## **Topic: Energy conversions (p. 97)**



Enter the 'Intro' mode. Tick the box 'Energy Symbols' on the top right corner.

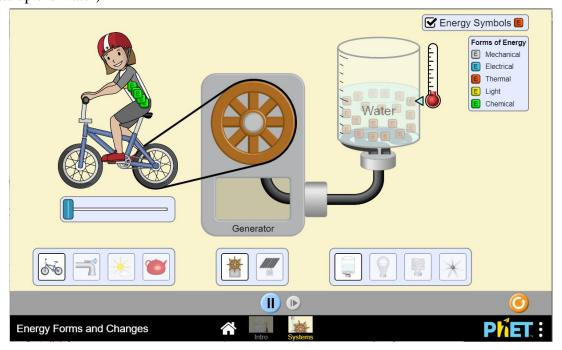
By ticking the box 'Link the heaters', you may compare the energy transfer in different materials.

1 Put the iron block and the brick on the stands. Drag a thermometer to each of the blocks. Push the light blue button up or down to heat or cool the blocks.



- a During heating, energy is transferred from the (i) \_\_\_\_\_ (blocks / flame) to the (ii) \_\_\_\_\_ (blocks / flame).
- **b** During cooling, energy is transferred from the (i) \_\_\_\_\_ (blocks / flame) to the (ii) \_\_\_\_\_ (blocks / flame).

Enter the 'Systems' mode. The simulation shows the energy input (e.g. from bicycle riding), electricity generation by the generator or solar panel, and the energy output (e.g. heater that heats up the water).



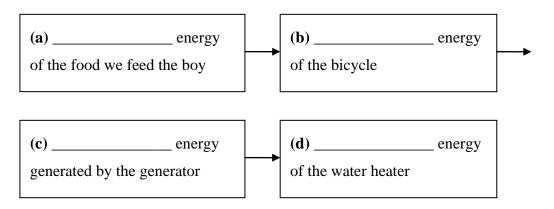
2 Set different forms energy input and energy output. Tick the box 'Energy Symbols' on the top right corner to show the forms of energy output.

Write down the forms of energy that are involved in the energy conversion in the following cases.

Case A

Energy input	<b>Electricity generation by</b>	Energy output	
Bicycle riding	Generator	Water heater	

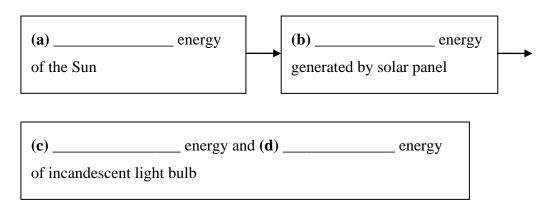
#### Energy conversions:



#### Case B

Energy input	Electricity generation by	Energy output	
Sunlight	Solar panel	Incandescent light bulb	

#### Energy conversions:

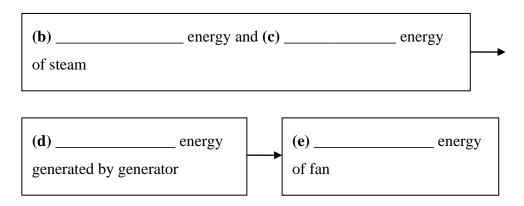


Change the energy output to a fluorescent light bulb. The amount of thermal energy loss becomes **(e)** \_\_\_\_\_ (more / less).

### Case C

Energy input	Electricity generation by	Energy output	
Boiling water	(a)	Fan	

## Energy conversions:



**END** 

An	Answers					
1	a	i	flame	1 m		
		ii	blocks	1 m		
	b	i	blocks	1 m		
		ii	flame	1 m		
2	Cas	se A				
	a	Che	emical	1 m		
	b	Kin	etic	1 m		
	c	Ele	ctrical	1 m		
	d	The	ermal	1 m		
	Cas	se B				
	a	Lig	ht	1 m		
	b	Ele	ctrical	1 m		
	c	Lig	ht / Thermal	1 m		
	d	thei	rmal / light	1 m		
	e	less		1 m		
	Cas	se C				
	a	Ger	nerator	1 m		
	b	Kin	etic / thermal	1 m		
	c	thei	rmal / kinetic	1 m		
	d	Ele	ctrical	1 m		
	e	Kin	etic	1 m		
			e worksheet via <b>Google Forms</b> , scan the QR code. upchina.com.hk/junsci/forms/phet0501e.html	Google Forms		